# Accessing BHI data for research

#### **Translational Research Grants Scheme**

**Tina Navin-Cristina**, Director, Data Governance Management and Analysis June 2025



## How to gain value from BHI information for grants applications

To strengthen your proposal, applications that focus on health service delivery need to consider and measure impact across four essentials of value including patient experience.

Measurement and evaluation of your research with access to quantitative and qualitative data.

Custom data and previously published analyses can inform your development of aims, research questions and hypotheses aligned to Aboriginal health, virtual care, rural and regional health, surgical innovation and models of care.

# BHI's core reporting



BHI reports and information products are available at **bhi.nsw.gov.au** 

### NSW Patient Survey Program Core content





~19,000 respondents 87 hospitals



Emergency departments

~22,000 respondents 77 hospitals



Outpatient cancer clinics

~8,000 respondents 42 facilities



Virtual Care Survey

~2,300 respondents



Rural Hospital Emergency Care Patients

~5,100 respondents across 81 facilities, 55 represented



Rural Hospital Adult Admitted Patients

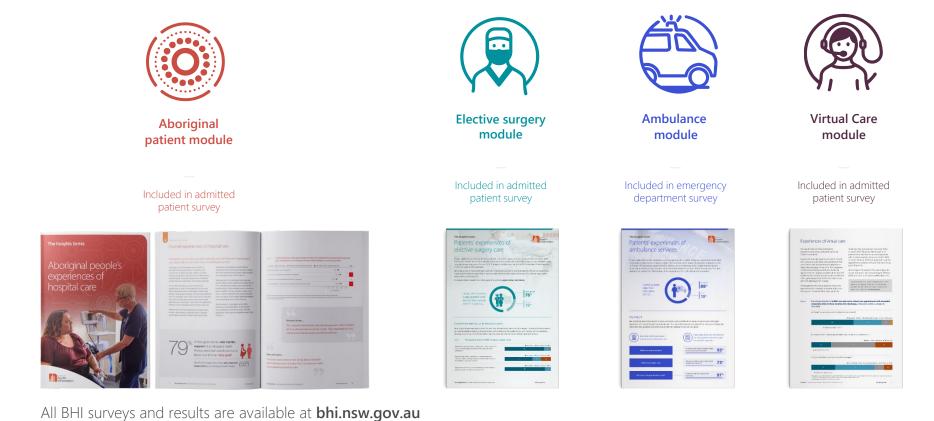
~5000 respondents across 98 facilities, 55 represented

Surveys cover domains of patient experience, including:

Overall	Compassion,	Trust and confidence	Involvement	Timely and	Information	Safe,	Characteristics
satisfaction	respect and		in decision-	coordinated	and	comfortable	and health
and outcomes	kindness		making	care	communication	environment	status

All BHI surveys and results are available at **bhi.nsw.gov.au** 

## NSW Patient Survey Program Special topics



Bureau of Health Information

## Patient comments

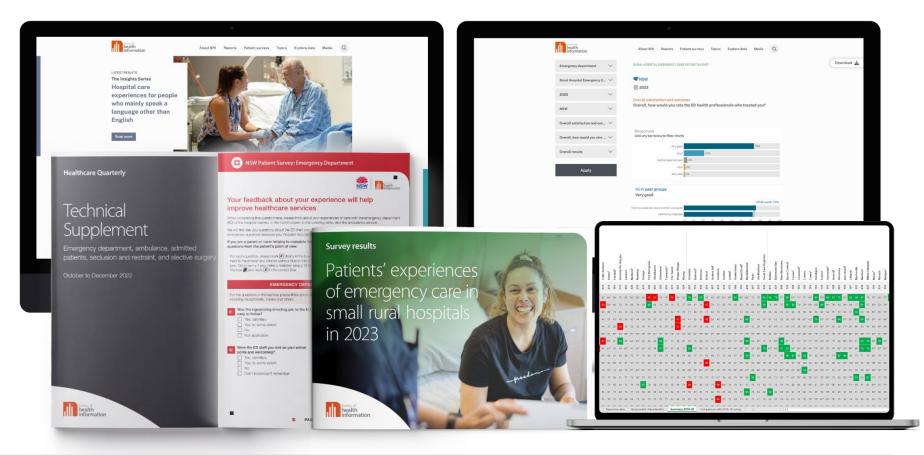
Best part of care...

"The best part of my virtual care experiences is that it's so much easier for me. Because I can't walk and drive due to my illness, having virtual appointments at home makes my life so much easier."

What could improve...

"Specialists in particular have been rushed in explaining complex information, and don't give enough time for questions."

### How to get started Explore information available online



Bureau of Health Information

# Record-level data for custom analyses

#### Survey data:

- Available in secure environment SURE
  - Adult Admitted Patient Survey (AAPS) 2017 to latest available, Emergency Department Patient Survey (EDPS) 2017–18 to latest available and Virtual Care Survey 2020 to latest available.

#### **Concurrent linkage:**

- EDPS linked to concurrent attendance from 2020–21 to the latest available and AAPS linked to concurrent admission for 2020 to the latest available.
- Linked to diagnosis codes, visit details and demographic information collected during the attendance.

#### Longitudinal linkage:

- Planned, and will extend on concurrent linkage.
- Possible through the Centre for Health Record Linkage (CHeReL).

# Research in the pipeline



Enablers and barriers to using virtual care for older patients.



Virtual health services use by older people with longstanding health conditions in NSW rural communities University of Sydney.



AUSTRALIAN INSTITUTE OF HEALTH INNOVATION Examining factors that may have an impact on patient experience in the ED, particularly for five priority consumer cohorts.

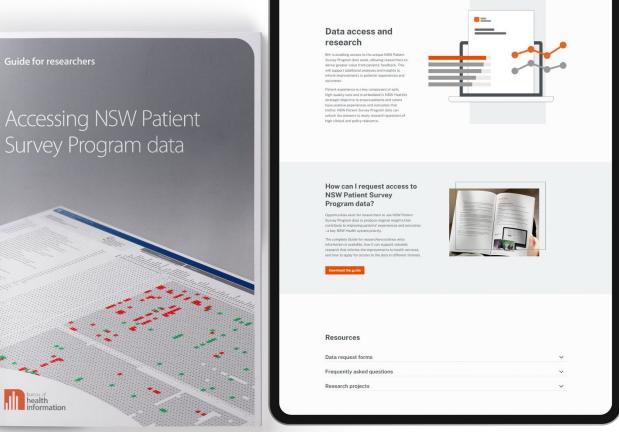


Developing co-created patient-reported experience measures for people with intellectual disability to improve health outcomes.



AUSTRALIAN INSTITUTE OF HEALTH INNOVATION Investigating patients' perspectives on experiences of climate change and the impact of human health.

# Data access and research page



health

About BHI

Reports Patient surveys Topics Explore data Media Q

Thank you BHI-Enq@health.nsw.gov.au

Access the researchers guide:

